


KLS ELECTRONIC CO.,LTD.

Standard & General BLDC





KLS23-B3630G

Output Power: 1W~10W

Weight: 255g (Approx.)

Brushless DC Gear Motor-Typical Application

Home Application: Electric door, Electric Window, Electric Curtain, Electric Awning

Industry Facility: Transmission Equipment, Gear System, Actuator

Electronic Equipment: Electric Valve, Small Switcher, Lighting Adjustor, Small

Percussion Drill

Business Equipment: Electric Gate, Banking Facility, ATM, Vending Machine

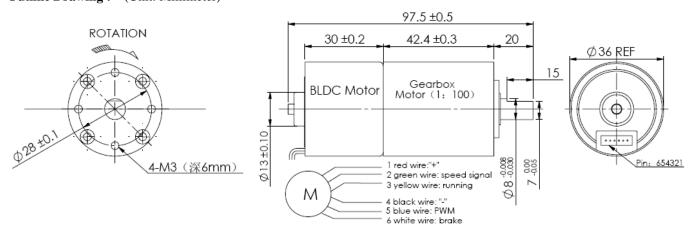
Personal Care: Massager

	Voltage(V)		No Load		Rated Load				Starting	
Model	Operating	Rated	Speed	Current	Torque	Speed	Current	Output	Torque	Current
	Range		(rpm)	(A)	(Nm)	(rpm)	(A)	P. (W)	(Nm)	(A)
B3630G-S01	5-26	7.4	91	0.45	0.378	77	1.08	3.05	2.18	4.00
(Gear Ratio 48)										
B3630G-S02	5-26	24	36	0.10	0.147	24	0.38	3.79	4.41	0.94
(Gear Ratio 100)										

Characteristic: CW & CCW, Signal function available, Locked rotor protection, Stepless speed regulation, Low noise, Low EMI, Long life 10000-30000hrs

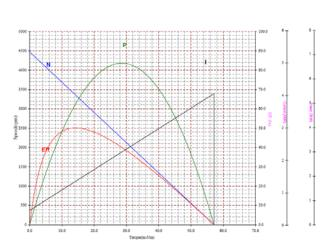
Notice: Data in this typical specification sheet are for other certain customer. Voltage, rated torque, speed, current, power, gear box ratio & dimension, shaft extension feature & dimension can be changed to meet customer specific requirement.

Outline Drawing: (Unit: Millimeter)

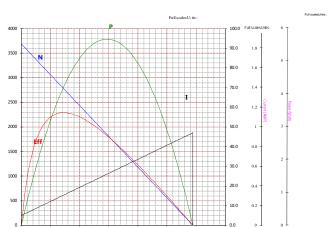


7.4V

BLDC Motor Performance Curve: B3630G-S01(**Bare Motor**)



B3630G-S02(Bare Motor)



24V