





Description

HHS11(JS11S), HHS11-1(DH11S)

HHS11P(JS11, JS11P), HHS11-2(JS11J), HHS11-3(JS11DN)

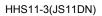


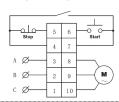


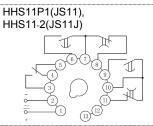
Specification

Model	HHS11(JS11S)	HHS11-1 (DH11S)	HHS11-2 (JS11J, JSS14)	HHS11-3 (JS11DN)	HHS11P(JS11P) HHS11P1(JS11)
Rated Supply Voltage	AC24V, 36V, 110V, 220V, 380V 50Hz, DC24V (Operating voltage fluctuation range: 85% to 110% Ue)			AC380V 50Hz	AC24V, 36V, 110V, 220V, 380V 50Hz, DC24V (Operating voltage fluctuation range: 85% to 110% Ue)
Operating mode	Power on delay				
Time range	9.9s, 99s, 99.99s, 999.9s, 9m59s, 9.9m, 99m, 99m59s, 99.9s, 999s, 999m, 9h59m, 99h59m, 99.9h, 9999s, 9999m, 0.01s~99h99m	0.01s~99.99s, 1s~99m99s, 1m~99h99m	99.9s, 999s, 999m, 99.99s, 9999s, 9999m	999s, 99.9s	99.9s, 999s, 999m, 99.99s, 9999s, 9999m
Repetitive error	The range of time delay>1s, Er≤1%, the range of time delay<1s, Dr≤50ms.				
Contact	1C instantaneous contact and 2C time delay contact			3C NO contact	1C instantaneous contact and 2C time delay contact
Rated Load of the Contact	3A AC220V(Resistive)			5A AC380V	3A AC220V (Resistive)
Electrical Life	100000 operations min. (3 A at 250 VAC/30 VDC, resistive load)				
Installation	Flush mounting				

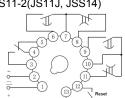
Wiring Diagram

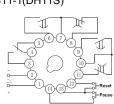







HHS11(JS11S), HHS11P(JS11P), HHS11-1(DH11S) HHS11-2(JS11J, JSS14)

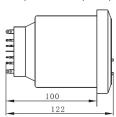


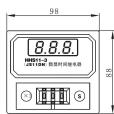


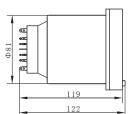
Dimension(mm) and Installation(mm)

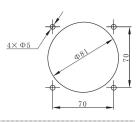
HHS11(JS11S), HHS11-1(DH11S), HHS11P1(JS11) HHS11-2(JS11J),HHS11-3(JS11DN),HHS11P(JS11P),JSS14 with elliptical enclosure





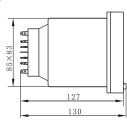


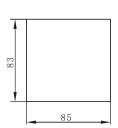




JSS14 with square enclosure







Application

