





## **Description**

## HHS15

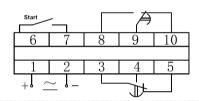


### **Specification**

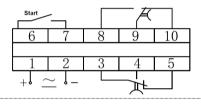
-		
Model	HHS15	HHS15-G
Rated Supply Voltage	AC24V, 36V, 110V, 220V, 380V 50Hz, DC24V (Operating voltage fluctuation range: 85% to 110% Ue)	
Operating mode	Power on delay	Release delay
Time range	0.01s~99.99s, 1s~99m99s, 1m~99h99m	
Repetitive error	The range of time delay>1s, Er≤1%, the range of time delay<1s, Dr≤50ms.	
Contact	2C time delay with Start function	
Rated Load of the Contact	3A AC220V(Resistive)	
Electrical Life	100000 operations min. (3 A at 250 VAC/30 VDC, resistive load)	
Installation	Flush mounting	

# **Wiring Diagram**

HHS15

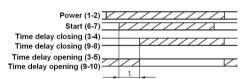


HHS15-G

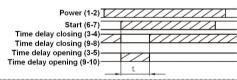


## Operation time sequence

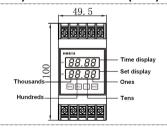
HHS15

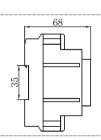


HHS15G



## Dimension(mm) and Installation(mm)





## **Application**

