HFE80V-20C

DIRECT CURRENT RELAY



Features

- Pre-charging relay for new energy automobile.
- Carrying current 20A continuously at 85°C.
- The electricity safety meets the requirements of IEC 60664-1.

RoHS compliant

CONTACT DATA			
Contact arrangement	1 Form A		
Contact resistance	≤5mΩ(at 1A)		
Contact rating	20A		
Mechanical endurance	2x10 ⁵ ops		
Max. switching voltage	750 VDC		
Max. breaking current	30A(450 VDC) 5ops		
Max. switching power	18kW		
Electrical 1) endurance	Switching:3×10³ ops(450 VDC 20A)		
	Switching:1×10 ⁴ ops(450 VDC 10A)		
	Making:7.5×10 ⁴ ops(450 VDC 20A)		
Current carrying ²⁾ capacity	20A:Cont.		
	30A:1h		
	40A:20min		
	80A:30s		
	120A:10s		
	200A: 0.6s		

Notes: 1) Unless otherwise specified, the temperature of eletrical endurance is at 23°C and the on-off ratio is 0.6s:5.4s.

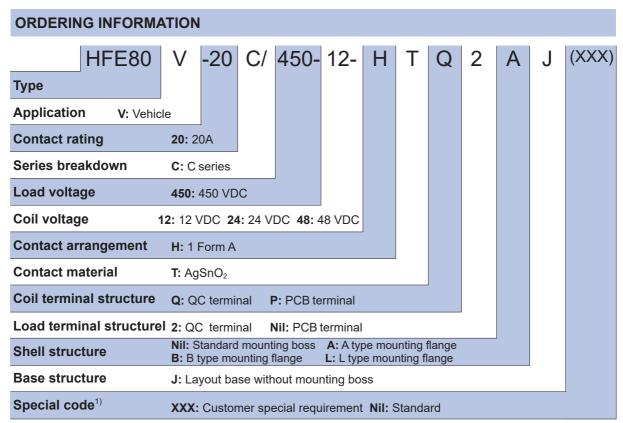
The coil was not connected to the surge suppression device during the test. Please note that the use of a well-connected diode will greatly increase the release time of the relay, resulting in a reduced lifetime.

2) Ambient temperature is at 85° C and cross section area of wire is 4mm^2 min. See Fig. Endurance Capacity Curve for more information.

COIL			23°C
Rated Voltage VDC	Pick-up Voltage VDC	Drop-out Voltage VDC	Coil power W
12	≤9	≥1	3
24	≤18	≥2	3
48	≤36	≥4	3

CHAR	ACTERISTICS			
Insulation resistance		1000MΩ(500 VDC)		
Dielectric strength	Between coil & contacts	3000 VAC 1min		
	Between open contacts	2000 VAC 1min		
Operate time (at rated volt.)		≤30ms		
Release time (at rated volt.)		≤10ms		
Shock resistance	Functional	196m/s²		
	Destructive	490m/s ²		
Vibration resistance		10Hz ~ 500Hz 49m/s ²		
Humidity		5% ~ 85% RH		
Ambient temperature		-40°C ~ 85°C		
Load terminal structure		QC or PCB terminal		
Unit weight		Approx.50g		
Outline Dimensions		30.1x30.0x29.2mm		

Notes: Above is the initial vale in the room temperature



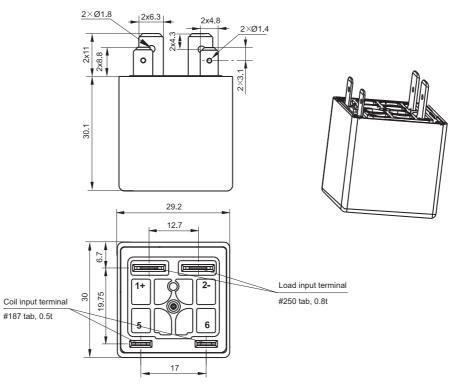
Notes: 1) The customer special requirement express as special code after evaluating by Hongfa.

OUTLINE DIMENSIONS, MOUNTING HOLE, TERMINAL ARRANGEMENT

Unit: mm

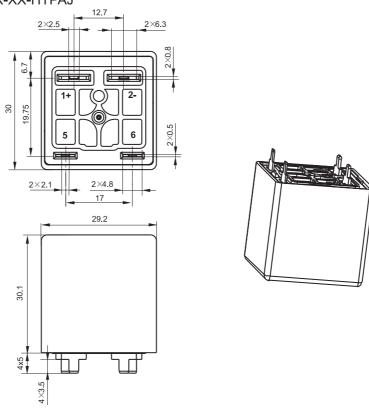
Outline Dimensions

HFE80V-20C/XXX-XX-HTQ2AJ

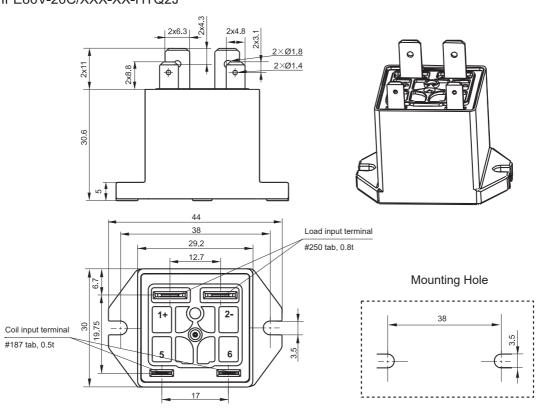


Outline Dimensions

HFE80V-20C/XXX-XX-HTPAJ

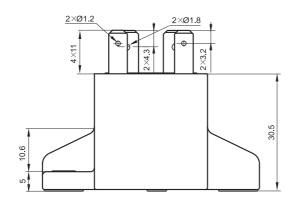


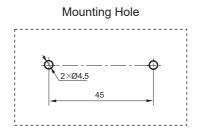
HFE80V-20C/XXX-XX-HTQ2J

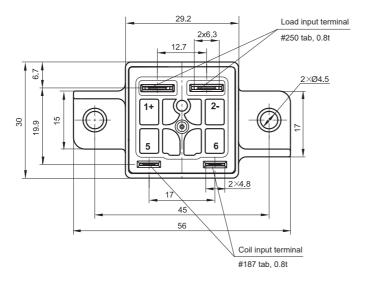


Outline Dimensions

HFE80V-20C/XXX-XX-HTQ2BJ



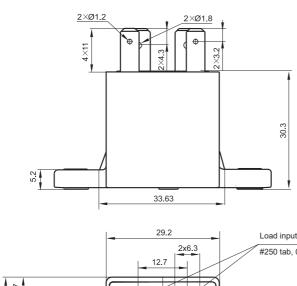


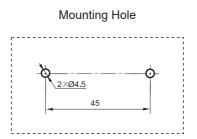


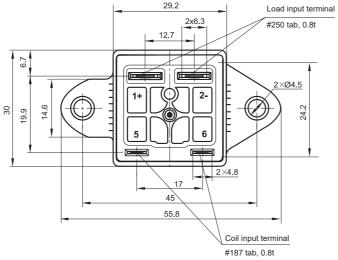


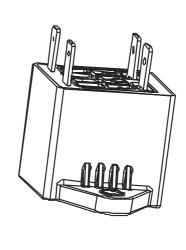
Outline Dimensions

HFE80V-20C/XXX-XX-HTQ2LJ

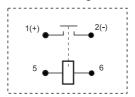








Terminal Arrangement

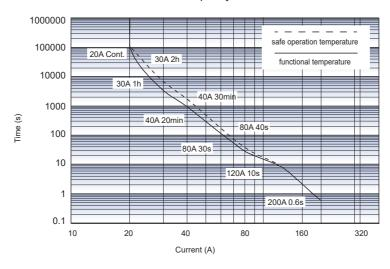


Note: The load side has polarity.

No polarity on the coil side.

CHARACTERISTIC CURVES

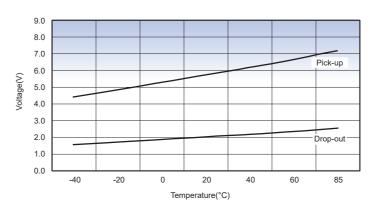




Notes:

- 1.The upper limit of safe operation temperature and functional temperature are 180°C and 130°C respectively.
- 2.If the product needs to be operated for a long time, the upper temperature limit should not exceed 130°C.
- 3.The ambient temperature is 85°C, and the cross-sectional area of the wire is ≥4mm².
- 4. The energized voltage of coil refers to the rated coil voltage.

Pick-up Voltage / Drop-out Voltage Curve



CAUTIONS

- 1. In case of loosening, please use M4 screw for HTQ2BJ terminal mounting, and the screw tightening torque shall be within 2N.m to 3N.m.The push and pull force for terminals is 49N for load terminals and 49N for coil terminals. The torque beyond the range may cause damage.
- 2. Be careful that oils and foreign matter do not stick to the main terminal part and please use the wire with min. cross section area 4mm², otherwise the terminal parts may have abnormal heating.

Disclaimer

The specification is for reference only. See to "Terminology and Guidelines" for more information. Specifications subject to change without notice. We could not evaluate all the performance and all the parameters for every possible application. Thus the user should be in a right position to choose the suitable product for their own application. If there is any query, please contact Hongfa for the technical service. However, it is the user's responsibility to determine which product should be used only.

© Xiamen Hongfa Electroacoustic Co.,Ltd. All rights of Hongfa are reserved.